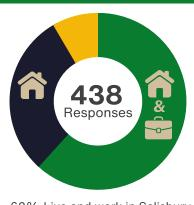
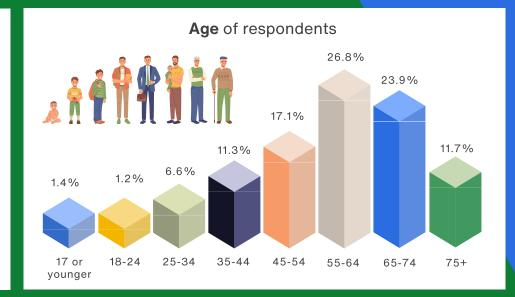
Residents Survey

SEPTEMBER 2023



62% Live and work in Salisbury 30% Live in Salisbury 9% Visit for work or leisure

*number of responses varies by question





How do you feel about living in Salisbury?

75%

Satisfied or Very satisfied *2% did not know

Dissatisfied or

Very dissatisfied

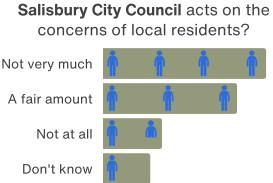
How satisfied are residents with the way **Salisbury City Council** runs the following services?

Council runs the following services:				
	Very satisfied	Satisfied	Dissatisfied	Very dissatisfied
Parks, open spaces & trees	23.1%	54.5%	18.7%	3.7%
Street cleaning	8.6%	51.0%	31.5%	8.9%
Promoting the city to residents & visitors	7.1%	56.0%	28.3%	8.6%
Community services - Bringing people together	7.4%	56.9%	28.2%	7.6%
Crematorium & cemeteries	17.4%	76.9%	4.4%	1.3%
Events & markets	18.9%	57.9%	18.7%	4.5%

33.5%
Agree
27.3%
Disagree
23.6%
Don't know
12.8%
Strongly disagree
2.8%
Strongly agree
To what extent do you

To what extent do you agree that **Salisbury City Council** allocate

their budget to those services effectively?

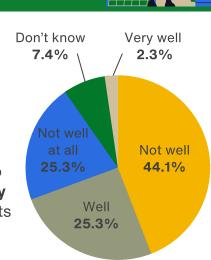


A great deal

0%

To what extent do you think

Overall,
how well informed do
you feel **Salisbury City Council** keeps residents
about the services it
provides?



Listed below are the five focus areas in the **Salisbury City Council** strategic plan, ranked in order of priority to survey respondents.





to all those who took part in the survey and to the 59% respondents who said that they would be prepared to take part in further research.